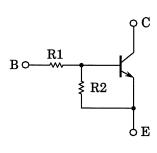
TOSHIBA Transistor Silicon NPN Epitaxial Type (PCT Process)

RN1701,RN1702,RN1703 RN1704,RN1705,RN1706

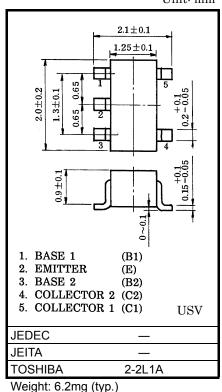
Switching, Inverter Circuit, Interface Circuit and Driver Circuit Applications

- Including two devices in USV (ultra super mini type with 5 leads)
- With built-in bias resistors
- Simplify circuit design
- Reduce a quantity of parts and manufacturing process
- Complementary to RN2701 to RN2706

Equivalent Circuit and Bias Resistor Values



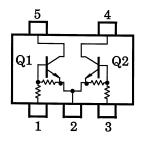
Type No.	R1 (kΩ)	R2 (kΩ)
RN1701	4.7	4.7
RN1702	10	10
RN1703	22	22
RN1704	47	47
RN1705	2.2	47
RN1706	4.7	47



Equivalent Circuit (Top View)

Absolute Maximum Ratings (Ta = 25°C) (Q1, Q2 Common)

Characteristi	Symbol	Rating	Unit		
Collector-base voltage	RN1701 to 1706	V _{CBO}	50	V	
Collector-emitter voltage		V _{CEO}	50	V	
Emitter-base voltage	RN1701 to 1704	V _{FBO}	10	v	
Emilier-base voltage	RN1705, 1706	▲EBO	5		
Collector current		Ι _c	100	mA	
Collector power dissipation	RN1701 to 1706	Pc*	200	mW	
Junction temperature		Tj	150	°C	
Storage temperature range		T _{stg}	-55 to150	°C	



Note: Using continuously under heavy loads (e.g. the application of high temperature/current/voltage and the significant change in temperature, etc.) may cause this product to decrease in the reliability significantly even if the operating conditions (i.e. operating temperature/current/voltage, etc.) are within the absolute maximum ratings.

Please design the appropriate reliability upon reviewing the Toshiba Semiconductor Reliability Handbook ("Handling Precautions"/"Derating Concept and Methods") and individual reliability data (i.e. reliability test report and estimated failure rate, etc).

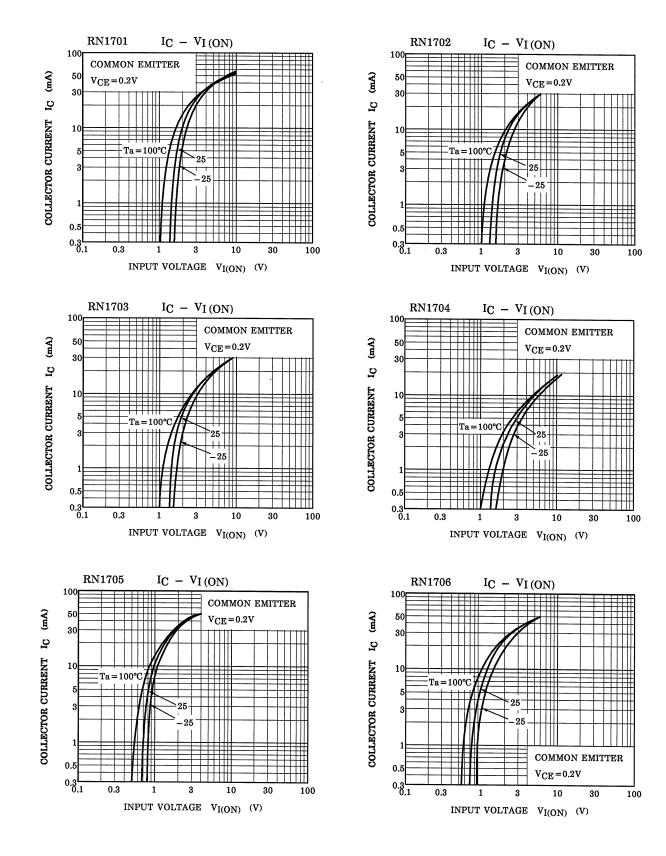
*: Total rating

Unit: mm

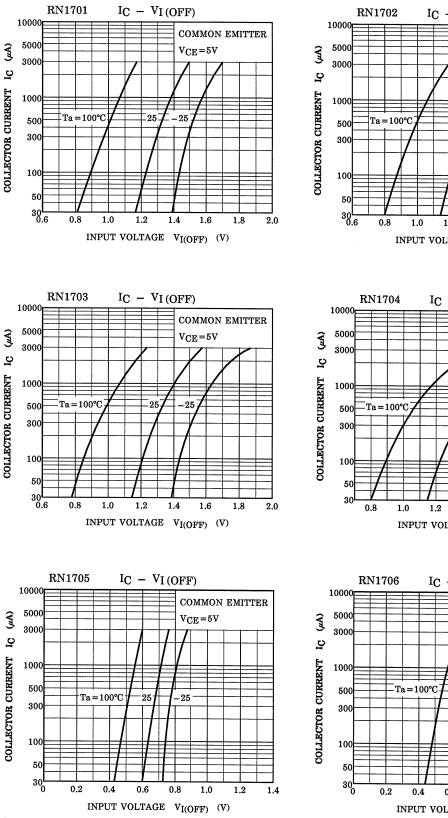
Electrical Characteristics (Ta = 25°C) (Q1, Q2 Common)

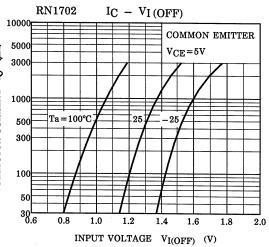
Characteristic		Symbol	Test Circuit	Test Condition	Min	Тур.	Max	Unit
Collector cut-off current	RN1701 to 1706	I _{CBO}	_	$V_{CB} = 50V, I_E = 0$	_	-	100	nA
			—	$V_{CE} = 50V, I_B = 0$	-	-	500	
	RN1701	IEBO	_	- V _{EB} = 10V, I _C = 0	0.82	_	1.52	mA
	RN1702		_		0.38	-	0.71	
Emitter cut-off current	RN1703		_		0.17	_	0.33	
	RN1704		_		0.082	_	0.15	
	RN1705		_	V _{EB} = 5V, I _C = 0	0.078	_	0.145	
	RN1706		_		0.074	_	0.138	
	RN1701	hFE	_	V _{CE} = 5V, I _C = 10mA	30	_	_	
	RN1702		_		50	_	_	
	RN1703		_		70	_	_	
DC current gain	RN1704		_		80	_	_	
	RN1705		_		80	_	_	
	RN1706		_		80	_	_	
Collector-emitter saturation voltage	RN1701 to 1706	V _{CE (sat)}	_	I _C = 5mA, I _B = 0.25mA	_	0.1	0.3	V
	RN1701	V _{I (ON)}	—	- V _{CE} = 0.2V, I _C = 5mA	1.1	—	2.0	V
	RN1702		_		1.2	_	2.4	
	RN1703		_		1.3	_	3.0	
Input voltage (ON)	RN1704		_		1.5	_	5.0	
	RN1705				0.6	_	1.1	
	RN1706		_		0.7	_	1.3	
	RN1701 to 1704	V _{I (OFF)}	_	V _{CE} = 5V, I _C = 0.1mA	1.0	_	1.5	V
Input voltage (OFF)	RN1705, 1706		_		0.5	_	0.8	
Transition frequency	RN1701 to 1706	f _T	_	V _{CE} = 10V, I _C = 5mA	—	250	—	MHz
Collector output capacitance	RN1701 to 1706	C _{ob}	-	V _{CB} = 10V, I _E = 0, f = 1MHz	_	3	6	pF
	RN1701	R1	_		3.29	4.7	6.11	- kΩ
	RN1702		_		7	10	13	
1	RN1703		_		15.4	22	28.6	
Input resistor	RN1704				32.9	47	61.1	
	RN1705		_		1.54	2.2	2.86	
	RN1706		_		3.29	4.7	6.11	
	RN1701 to 1704	R1/R2	—		0.9	1.0	1.1	
Resistor ratio	RN1705		_		0.0421	0.0468	0.0515	
	RN1706		_		0.09	0.1	0.11	

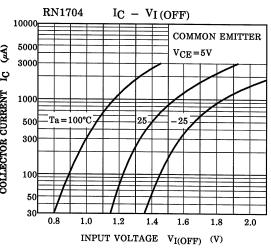
(Q1, Q2 Common)

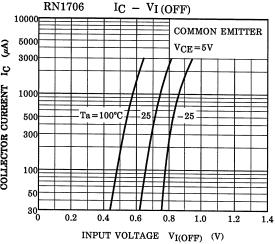


(Q1, Q2 Common)

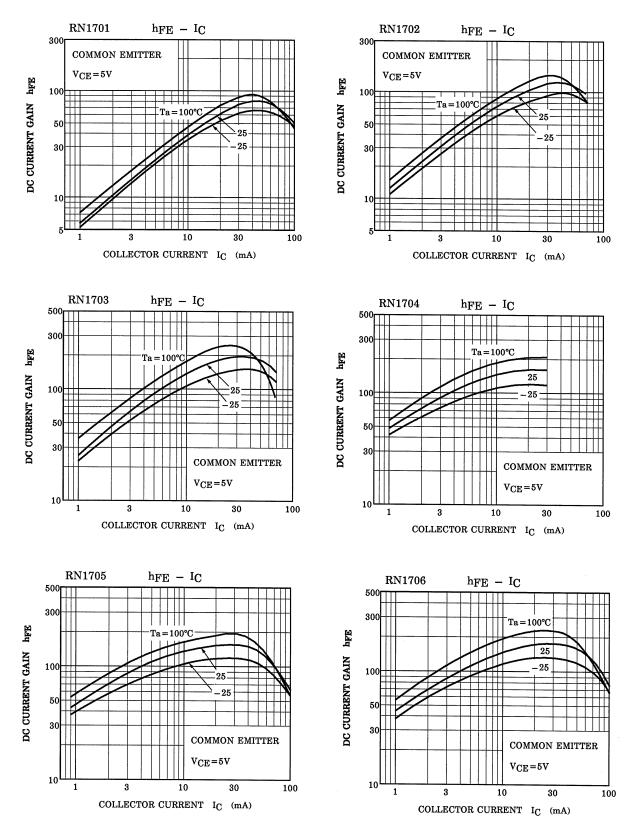








(Q1, Q2 Common)



Type Name	Marking
RN1701	Type Name XA UUU
RN1702	Type Name X B UUU
RN1703	Type Name XC UUU
RN1704	Type Name X D UUU
RN1705	Type Name X E UUU
RN1706	Type Name X F UUU

RESTRICTIONS ON PRODUCT USE

- Toshiba Corporation, and its subsidiaries and affiliates (collectively "TOSHIBA"), reserve the right to make changes to the information in this document, and related hardware, software and systems (collectively "Product") without notice.
- This document and any information herein may not be reproduced without prior written permission from TOSHIBA. Even with TOSHIBA's written permission, reproduction is permissible only if reproduction is without alteration/omission.
- Though TOSHIBA works continually to improve Product's quality and reliability, Product can malfunction or fail. Customers are responsible for complying with safety standards and for providing adequate designs and safeguards for their hardware, software and systems which minimize risk and avoid situations in which a malfunction or failure of Product could cause loss of human life, bodily injury or damage to property, including data loss or corruption. Before customers use the Product, create designs including the Product, or incorporate the Product into their own applications, customers must also refer to and comply with (a) the latest versions of all relevant TOSHIBA information, including without limitation, this document, the specifications, the data sheets and application notes for Product and the precautions and conditions set forth in the "TOSHIBA Semiconductor Reliability Handbook" and (b) the instructions for the application with which the Product will be used with or for. Customers are solely responsible for all aspects of their own product design or applications; (b) evaluating and determining the applicability of any information contained in this document, or in charts, diagrams, programs, algorithms, sample application circuits, or any other referenced documents; and (c) validating all operating parameters for such designs and applications. TOSHIBA ASSUMES NO LIABILITY FOR CUSTOMERS' PRODUCT DESIGN OR APPLICATIONS.
- Product is intended for use in general electronics applications (e.g., computers, personal equipment, office equipment, measuring equipment, industrial robots and home electronics appliances) or for specific applications as expressly stated in this document. Product is neither intended nor warranted for use in equipment or systems that require extraordinarily high levels of quality and/or reliability and/or a malfunction or failure of which may cause loss of human life, bodily injury, serious property damage or serious public impact ("Unintended Use"). Unintended Use includes, without limitation, equipment used in nuclear facilities, equipment used in the aerospace industry, medical equipment, equipment used for automobiles, trains, ships and other transportation, traffic signaling equipment, equipment used to control combustions or explosions, safety devices, elevators and escalators, devices related to electric power, and equipment used in finance-related fields. Do not use Product for Unintended Use unless specifically permitted in this document.
- Do not disassemble, analyze, reverse-engineer, alter, modify, translate or copy Product, whether in whole or in part.
- Product shall not be used for or incorporated into any products or systems whose manufacture, use, or sale is prohibited under any applicable laws or regulations.
- The information contained herein is presented only as guidance for Product use. No responsibility is assumed by TOSHIBA for any infringement of patents or any other intellectual property rights of third parties that may result from the use of Product. No license to any intellectual property right is granted by this document, whether express or implied, by estoppel or otherwise.
- ABSENT A WRITTEN SIGNED AGREEMENT, EXCEPT AS PROVIDED IN THE RELEVANT TERMS AND CONDITIONS OF SALE FOR PRODUCT, AND TO THE MAXIMUM EXTENT ALLOWABLE BY LAW, TOSHIBA (1) ASSUMES NO LIABILITY WHATSOEVER, INCLUDING WITHOUT LIMITATION, INDIRECT, CONSEQUENTIAL, SPECIAL, OR INCIDENTAL DAMAGES OR LOSS, INCLUDING WITHOUT LIMITATION, LOSS OF PROFITS, LOSS OF OPPORTUNITIES, BUSINESS INTERRUPTION AND LOSS OF DATA, AND (2) DISCLAIMS ANY AND ALL EXPRESS OR IMPLIED WARRANTIES AND CONDITIONS RELATED TO SALE, USE OF PRODUCT, OR INFORMATION, INCLUDING WARRANTIES OR CONDITIONS OF MERCHANTABILITY, FITNESS FOR A PARTICULAR PURPOSE, ACCURACY OF INFORMATION, OR NONINFRINGEMENT.
- Do not use or otherwise make available Product or related software or technology for any military purposes, including without
 limitation, for the design, development, use, stockpiling or manufacturing of nuclear, chemical, or biological weapons or missile
 technology products (mass destruction weapons). Product and related software and technology may be controlled under the
 Japanese Foreign Exchange and Foreign Trade Law and the U.S. Export Administration Regulations. Export and re-export of Product
 or related software or technology are strictly prohibited except in compliance with all applicable export laws and regulations.
- Please contact your TOSHIBA sales representative for details as to environmental matters such as the RoHS compatibility of Product. Please use Product in compliance with all applicable laws and regulations that regulate the inclusion or use of controlled substances, including without limitation, the EU RoHS Directive. TOSHIBA assumes no liability for damages or losses occurring as a result of noncompliance with applicable laws and regulations.