



## **SMD TRON® Surface Mount Fuses SFT Series**

#### Description

- Fast Acting Surface Mount Fuse
- · Solid matrix design encapsulated in a 94V-O thermoplastic body
- Copper Leads with a tin/lead finish
- Fuses marked with catalog symbol, ampere rating, and voltage rating

ELECTRICAL CHARACTERISTICS					
% of Amp Rating	Opening Time				
100%	4 Hours Minimum				
200%	60 Seconds Maximum				
250%	5 Seconds Maximum				

### **Agency Information**

- UL Recognition Guide and File numbers: JDYX2 & E19180 (0-10A, 12.5A AC only)
- CSA Certification Record No: Class #1422-01. File #53787

#### **Environmental Data**


- Resistance to Solder Heat: MIL-STD-202F, Method B
- Vibration: MIL-STD-202F, Method 204 Test Condition A

#### **Soldering Method**

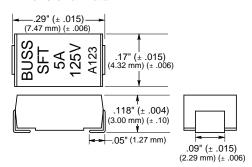
- Wave Immersion: 260°C, 10 sec max
- IR Reflow: 260°C, 30 sec max

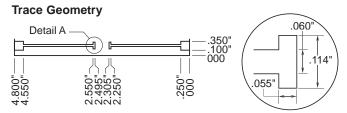
#### **Ordering**

Specify product code and packaging code



#### **Dimensional Data**





#### **Electrical Characteristics**

Product	Rated Voltage		Interrupting Rating <sup>1</sup>		Pre-arcing I <sup>2</sup> T (A <sup>2</sup> sec)		Typical Total Clearing³ I²T (A²sec)		Typical Voltage Drop² Volts at 100% Rated
Code	AC (Max.)	DC (Max.)	AC	DC	AC	DC	AC	DC	Current
SFT-63mA	125V	125V	50A	300A					
SFT-125mA	125V	125V	50A	300A					
SFT-250mA	125V	125V	50A	300A	7.49 x 10 <sup>-5</sup>	5.1 x 10 <sup>-6</sup>	2.0 x 10-4	6.29 x 10 <sup>-6</sup>	.8
SFT-375mA	125V	125V	50A	300A	3.17 x 10-4	2.18 x 10 <sup>-5</sup>	4.18 x 10-4	2.67 x 10 <sup>-5</sup>	.75
SFT-500mA	125V	125V	50A	300A	4.46 x 10-4	3.8 x 10 <sup>-5</sup>	5.74 x 10-4	4.63 x 10 <sup>-5</sup>	.66
SFT-750mA	125V	125V	50A	300A	1.72 x 10-3	2.27 x 10-4	2.59 x 10 <sup>-3</sup>	2.77 x 10-4	.525
SFT-1	125V	125V	50A	300A	.0099	.0069	.0114	.0076	.12
SFT-1.5	125V	125V	50A	300A	.0302	.0204	.0345	.0246	.20
SFT-2	125V	125V	50A	300A	.0784	.0651	.0891	.0811	.170
SFT-2.5	125V	125V	50A	300A	.1775	.1390	.2383	.1574	.145
SFT-3	125V	125V	50A	300A	.3355	.2419	.4359	.2664	.130
SFT-3.5	125V	125V	50A	300A	.4980	.3812	.6355	.4696	.155
SFT-4	125V	125V	50A	300A	.8855	.6785	1.0740	.7829	.135
SFT-5	125V	125V	50A	300A	1.7264	1.2912	2.3779	1.3556	.125
SFT-7.0A	60V	90V	50A	300A	1.64	.518	1.97	.573	.114
SFT-10.0A	60V	90V	50A	300A	3.79	1.06	3.92	1.67	.130
SFT-12.5A	48V	60V <b>†</b>	50A	300A	15	4.04	20	4.28	.090

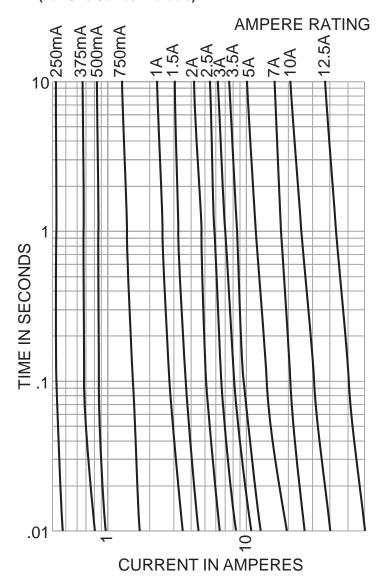
- † NOTE: SFT 12.5A is UL recognized on AC Only.
- 1. Interrupting ratings were measured at 100% power factor on AC, and a time constant less than 1ms on DC.
- 2. Voltage drop was measured at 25°C ± 3°C ambient temperature at rated current with device mounted on a circuit trace.
- 3. I't measured at 50 amp, 125 VAC, .95PF, random closing angle; 300 amps, 125 VDC, TC<1ms.
  4. Device designed to carry 100% of rated current for four hours minimum. An operating current of 80% or less of rated current is recommended, with further derating required at elevated ambient temperatures.





# SMD TRON® Surface Mount Fuses SFT Series

Time-Current Characteristic Curves—Average Melt (Full Size Curves Available)



PACKAGING CODE				
Packaging Code	Description			
Blank	10 pieces			
TR	500 pieces of fuses on 16mm tape-and-reel on a 7 inch reel per EIA Standard 481			



OC-2591 5/03

Visit us on the Web at www.cooperET.com

© Cooper Electronic Technologies 2003 3601 Quantum Boulevard Boynton Beach, Florida 33426-8638 Tel: +1-561-752-5000 Toll Free: +1-888-414-2645 Fax: +1-561-742-1178

This bulletin is intended to present product design solutions and technical information that will help the end user with design applications. Cooper Electronic Technologies reserves the right, without notice, to change design or construction of any products and to discontinue or limit distribution of any products. Cooper Electronic Technologies also reserves the right to change or update, without notice, any technical information contained in this bulletin. Once a product has been selected, it should be tested by the user in all possible applications.