Emitter common (dual digital transistors)

EMG2 / UMG2N / FMG2A

● Features

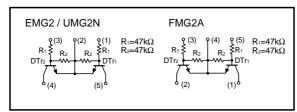
- 1) Two DTC144E chips in a EMT or UMT or SMT package.
- 2) Mounting cost and area can be cut in half.

Structure

Dual NPN digital transistor (each with a single built in resistors)

The following characteristics apply to both the DTr1 and DTr2.

●Equivalent circuit

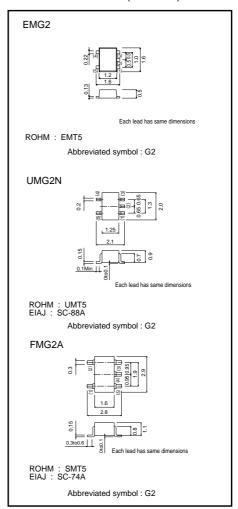


● Absolute maximum ratings (Ta = 25°C)

Parameter		Symbol	Limits	Unit	
Supply voltage		Vcc	50	V	
Input voltage		Vin	40	V	
		VIN	-10		
Output current		lo	30	mA	
		Ic (Max.)	100	IIIA	
Power dissipation	EMG2, UMG2N	Pd	150 (TOTAL)	*1 mW *2	
	FMG2A	Fu	300 (TOTAL)		
Junction temperature		Tj	150	°C	
Storage temperature		Tstg	-55 to +150	°C	

- *1 120mW per element must not be exceeded.
- *2 200mW per element must not be exceeded.

●External dimensions (Unit: mm)



●Electrical characteristics (Ta = 25°C)

Parameter	Symbol	Min.	Тур.	Max.	Unit	Conditions	
lanut voltage	V _{I (off)}	-	-	0.5	V	Vcc=5V, Io=100μA	
Input voltage	VI (on)	3	-	-	v	Vo=0.3V, Io=2mA	
Output voltage	Vo (on)	-	0.1	0.3	V	lo=10mA, li=0.5mA	
Input current	lı	-	-	0.18	mA	V _I =5V	
Output current	lo (off)	-	-	0.5	μА	Vcc=50V, Vi=0V	
DC current gain	Gı	68	-	-	-	Vo=5V, Io=5mA	
Transition frequency	f⊤	_	250	_	MHz	Vc=10V, I=-5mA, f=100MHz *	
Input resistance	R ₁	32.9	47	61.1	kΩ	_	
Resistance ratio	R ₂ /R ₁	0.8	1	1.2	-	-	

^{*} Transition frequency of the device

Packaging specifications

	Package		Taping				
	Code	T2R	TR	T148			
Туре	Basic ordering unit (pieces)	8000	3000	3000			
EMG2		0	_	_			
UMG2N		_	0	_			
FMG2A		_	_	0			

•Electrical characteristic curves

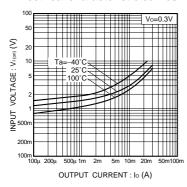


Fig.1 Input voltage vs. output current (on-characteristics)

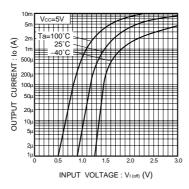


Fig.2 Output current vs. input voltage (off-characteristics)

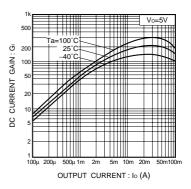


Fig.3 DC current gain vs. output current

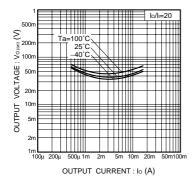


Fig.4 Output voltage vs. output current

Notes

- No technical content pages of this document may be reproduced in any form or transmitted by any
 means without prior permission of ROHM CO.,LTD.
- The contents described herein are subject to change without notice. The specifications for the
 product described in this document are for reference only. Upon actual use, therefore, please request
 that specifications to be separately delivered.
- Application circuit diagrams and circuit constants contained herein are shown as examples of standard use and operation. Please pay careful attention to the peripheral conditions when designing circuits and deciding upon circuit constants in the set.
- Any data, including, but not limited to application circuit diagrams information, described herein are intended only as illustrations of such devices and not as the specifications for such devices. ROHM CO.,LTD. disclaims any warranty that any use of such devices shall be free from infringement of any third party's intellectual property rights or other proprietary rights, and further, assumes no liability of whatsoever nature in the event of any such infringement, or arising from or connected with or related to the use of such devices.
- Upon the sale of any such devices, other than for buyer's right to use such devices itself, resell or
 otherwise dispose of the same, no express or implied right or license to practice or commercially
 exploit any intellectual property rights or other proprietary rights owned or controlled by
- ROHM CO., LTD. is granted to any such buyer.
- Products listed in this document are no antiradiation design.

The products listed in this document are designed to be used with ordinary electronic equipment or devices (such as audio visual equipment, office-automation equipment, communications devices, electrical appliances and electronic toys).

Should you intend to use these products with equipment or devices which require an extremely high level of reliability and the malfunction of with would directly endanger human life (such as medical instruments, transportation equipment, aerospace machinery, nuclear-reactor controllers, fuel controllers and other safety devices), please be sure to consult with our sales representative in advance.

About Export Control Order in Japan

Products described herein are the objects of controlled goods in Annex 1 (Item 16) of Export Trade Control Order in Japan.

In case of export from Japan, please confirm if it applies to "objective" criteria or an "informed" (by MITI clause) on the basis of "catch all controls for Non-Proliferation of Weapons of Mass Destruction.

