JEDEC: —
TERMINAL CONNECTER
①: EMITTER
②: COLLECTOR
③: BASE

2SA1235A 2SA1602A 2SA1993

FOR LOW FREQUENCY AMPLIFY APPLICATION SILICON PNP EPITAXIAL TYPE(Super mini type)

FEATURE

- Super mini package for easy mounting
- *Excellent linearity of DC forward gain
- •Small collector to emitter saturation voltage VCE(sat)=-0.3V max

APPLICATION

For Hybrid IC,small type machine low frequency voltageAmplify application

OUTLINE DRAWING Unit:mm 2SA1602A 2SA1235A 2.5 2.1 1.25 0.425 0.5 1.5 0.425 0.5 0.65 1.90 2.0 2.9 0.65 JEITA: SC-70 JEITA: SC-59 JEDEC: -JEDEC:TO-236 類似 TERMINAL CONNECTER TERMINAL CONNECTER 1:BASE 1:BASE ②: EMITTER ②:EMITTER 3: COLLECTOR 3: COLLECTOR 2SA1993 4.0 3.0 0.1 1.27 1.27 JEITA: —

2SA1235A 2SA1602A 2SA1993

FOR LOW FREQUENCY AMPLIFY APPLICATION SILICON PNP EPITAXIAL TYPE(Super mini type)

MAXIMUM RATINGS (Ta=25°C)

Symbol	Parameter	Ratings			Unit
	Parameter	2SA1235A	2SA1602A	2SA1993	Unit
V _{CBO}	Collector to Base voltage	-60	-60	-50	V
V _{EBO}	Emitter to Base voltage	-6			V
V _{CEO}	Collector to Emitter	-50			
	voltage				
Ιc	Collector current	200			mA
P _c	Collector dissipation	200	200	450	mW
Tj	Junction temperature	+150			°C
Tstg	Storage temperature	-55 ~ +150			°C

ELECTRICAL CHARACTERISTICS (Ta=25°C)

Parame	Cumah al	Test conditions		Limits			Unit
ter	Symbol			Min	Тур	Max	Unit
$V_{(BR)CEO}$	C to E break down voltage	I _C =-100 μ A, R _{BE} =∞		-50			V
I _{CBO}	Collector cut off current	2SA1993	V_{CB} =-50V, I $_{E}$ =0			-0.1	μΑ
	Emitter cut off current	2SA1235A,2SA1602A	V_{CB} =-60V, I _E =0			-0.1	
I _{EBO}	DC forward current gain	V_{EB} =-6V, I $_{C}$ =0				-0.1	μΑ
h _{FE} *	DC forward current gain	V_{CE} =-6V, I _C =-1mA		150		500	_
h _{FE}	C to E Saturation Vlotage	2SA1993	V _{CE} =-6V, I _C =-0.1mA	50			_
		2SA1235A,2SA1602A		90			_
$V_{CE(sat)}$	Gain bandwidth product	I _C =-100mA, I _B =-10mA				-0.3	V
f _T	Collector output capacitance	V_{CE} =-6V, I_{E} =10mA			200		MHz
Cob	C to E break down voltage	V_{CB} =-6V, I _E =0,f=1MHz			4.0		pF
NF	Noise figure	V_{ce} =-6V, I _e =0.3mA,f=100Hz,RG=10k Ω				20	dB

*: It shows hFE classification in below table.

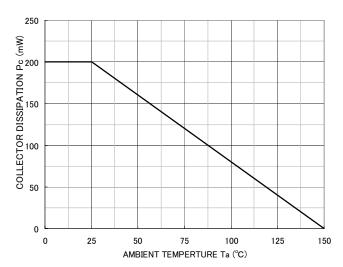
		Е	F
hFE	2SA1235A		
	2SA1602A	150~300	250~500
	2SA1993		

2SA1235A 2SA1602A 2SA1993

FOR LOW FREQUENCY AMPLIFY APPLICATION SILICON PNP EPITAXIAL TYPE(Super mini type)

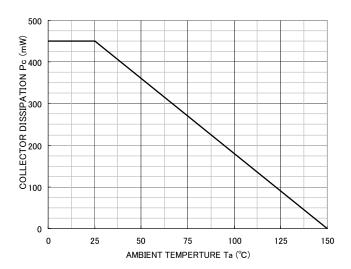
2SA1235A, 2SA1602

COLLECTOR DISSIPATION VS.AMBIENT TEMPERTURE



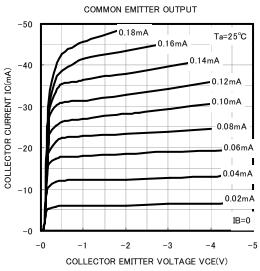
2SA1993

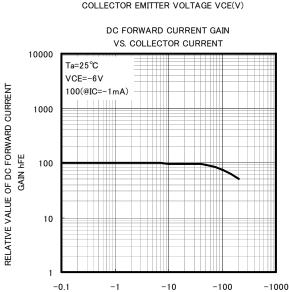
COLLECTOR DISSIPATION VS.AMBIENT TEMPERTURE

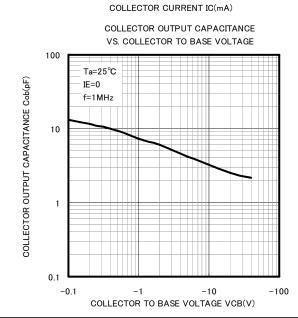


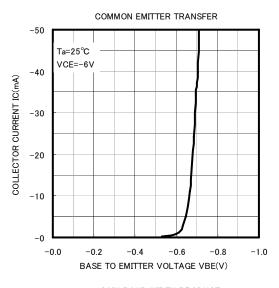
2SA1235A 2SA1602A 2SA1993

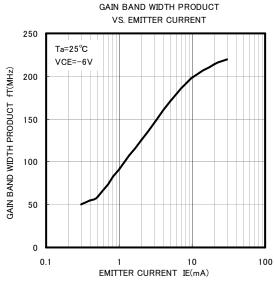
FOR LOW FREQUENCY AMPLIFY APPLICATION SILICON PNP EPITAXIAL TYPE(Super mini type)













Marketing division, Marketing planning department 6-41 Tsukuba, Isahaya, Nagasaki, 854-0065 Japan

Keep safety first in your circuit designs!

ISAHAYA Electronics Corporation puts the maximum effort into making semiconductor products better and more reliable, but there is always the possibility that trouble may occur with them. Trouble with semiconductors may lead to personal injury, fire or property damage. Remember to give due consideration to safety when making your circuit designs, with appropriate measures such as (1) placement of substitutive, auxiliary, (2) use of non-farmable material or (3) prevention against any malfunction or mishap.

Notes regarding these materials

- These materials are intended as a reference to our customers in the selection of the ISAHAYA products best suited to the customer's application; they don't convey any license under any intellectual property rights, or any other rights, belonging
- Customer's application; they don't convey any license under any intellectual property rights, or any other rights, belonging ISAHAYA or third party.

 ISAHAYA or third party.

 ISAHAYA Electronics Corporation assumes no responsibility for any damage, or infringement of any third party's rights, originating in the use of any product data, diagrams, charts or circuit application examples contained in these materials.

 All information contained in these materials, including product data, diagrams and charts, represent information on products at the time of publication of these materials, and are subject to change by ISAHAYA Electronics Corporation without notice due to product improvements or other reasons. It is therefore recommended that customers contact ISAHAYA Electronics Corporation or an authorized ISAHAYA products distributor for the latest product information before purchasing product listed
- ISAHAYA Electronics Corporation products are not designed or manufactured for use in a device or system that is used under circumstances in which human life is potentially at stake. Please contact ISAHAYA electronics corporation or an authorized ISAHAYA products distributor when considering the use of a product contained herein for any specific purposes, such as apparatus or systems for transportation, vehicular, medical, aerospace, nuclear, or undersea repeater use.

 The prior written approval of ISAHAYA Electronics Corporation is necessary to reprint or reproduce in whole or in part these
- If these products or technologies are subject to the Japanese export control restrictions, they must be exported under a license from the Japanese government and cannot be imported into a country other than the approved destination. Any diversion or re-export contrary to the export control laws and regulations of Japan and/or the country of destination is prohibited.

 •Please contact ISAHAYA Electronics Corporation or authorized ISAHAYA products distributor for further details on these
- materials or the products contained therein.