

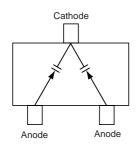


FM Receiver Electronic Tuning Applications

Features

- Twin type varactor diode having an excellent large input characteristic and intended for use in lowvoltage (high-voltage) FM electronic tuning applications.
- · Small-sized package (CP), permitting SVC231-applied sets to be compact and slim.
- · Possible to offer the SVC231 devices in a tape reel packaging, which facilitates automatic insertion.
- · High Q.

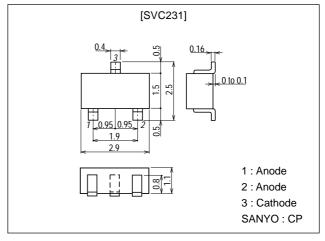
Electrical Connection



Package Dimensions

unit:mm

1169A



Specifications

Absolute Maximum Ratings at $Ta = 25^{\circ}C$

Parameter	Symbol	Conditions	Ratings	Unit
Reverse Voltage	V_{R}		16	V
Junction Temperature	Tj		125	°C
Storage Temperature	Tstg		-55 to +125	°C

Electrical Characteristics at Ta = 25°C

Parameter	Symbol	Conditions		Ratings		
Falametei	Symbol	Conditions	min	typ	max	Unit
Breakdown Voltage	V _{(BR)R}	I _R =10μA	16			V
Reverse Current	I_{R}	V _R =10V			50	nA
Interterminal Capacitance *	C2V	V _R =2.0V, f=1MHz			51.02	pF
	C8V	V _R =8.0V, f=1MHz			21.50	pF
Quality Factor	Q	V _R =3.0V, f=100MHz	100			
Capacitance Ratio	CR	C2.0V/C8.0V	2.3		2.6	
Matching Tolerance	ΔCm	V _R =2.0V, 8.0V, f=1MHz, (Cmax-Cmin) / Cmin ×100			3	%

Note)*: Capacitance value of one diode

Marking: RV

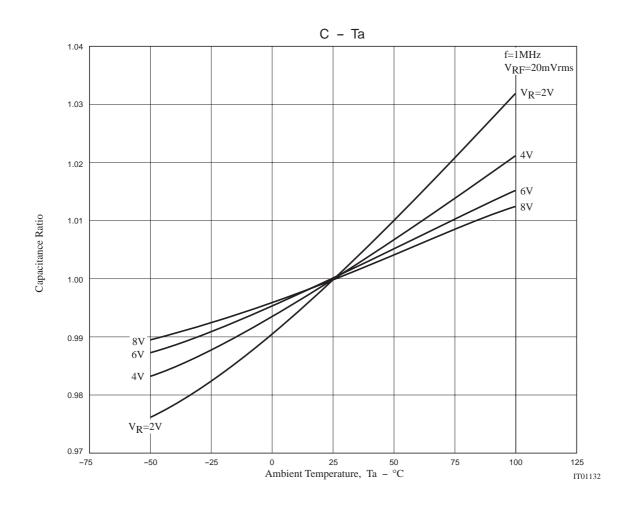
- Any and all SANYO products described or contained herein do not have specifications that can handle applications that require extremely high levels of reliability, such as life-support systems, aircraft's control systems, or other applications whose failure can be reasonably expected to result in serious physical and/or material damage. Consult with your SANYO representative nearest you before using any SANYO products described or contained herein in such applications.
- SANYO assumes no responsibility for equipment failures that result from using products at values that exceed, even momentarily, rated values (such as maximum ratings, operating condition ranges,or other parameters) listed in products specifications of any and all SANYO products described or contained herein.

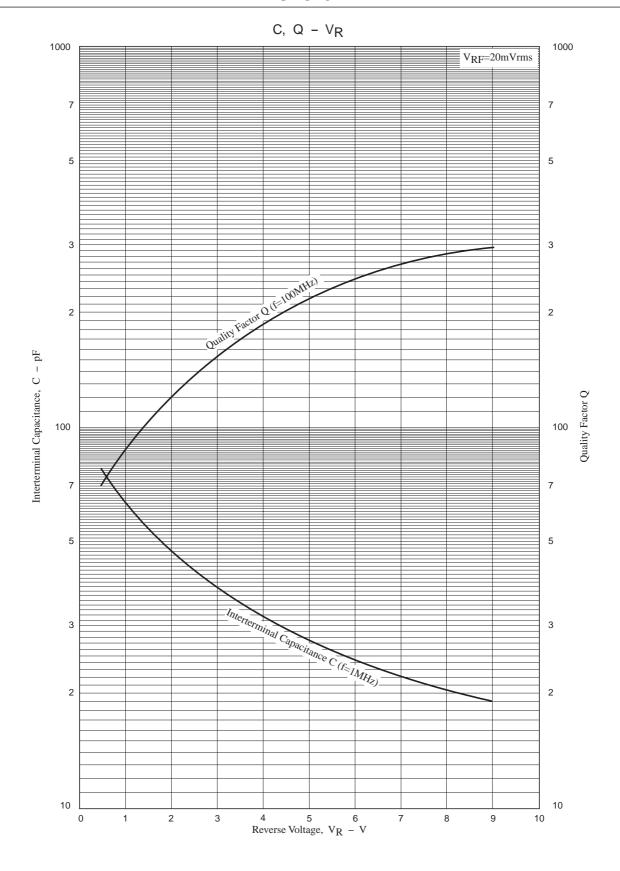
Address and Capacitance Value [pF]

	V _R =2V	V _R =8V			
Address	Capacitance [pF]	Address	Capacitance [pF]		
22	43.89 to 45.21	82	17.65 to 18.20		
23	44.93 to 46.31	83	18.03 to 18.63		
24	46.03 to 47.16	84	18.46 to 19.10		
25	47.45 to 48.63	85	18.92 to 19.56		
26	48.34 to 49.82	86	19.38 to 20.03		
27	49.52 to 51.02	87	19.85 to 20.53		
_		88	20.35 to 21.02		
		89	20.84 to 21.50		

SVC231 Rank Address

C8V									
C2V		82	83	84	85	86	87	88	89
	22								
	23								
	24								
	25								
	26								
	27								





- Specifications of any and all SANYO products described or contained herein stipulate the performance, characteristics, and functions of the described products in the independent state, and are not guarantees of the performance, characteristics, and functions of the described products as mounted in the customer's products or equipment. To verify symptoms and states that cannot be evaluated in an independent device, the customer should always evaluate and test devices mounted in the customer's products or equipment.
- SANYO Electric Co., Ltd. strives to supply high-quality high-reliability products. However, any and all semiconductor products fail with some probability. It is possible that these probabilistic failures could give rise to accidents or events that could endanger human lives, that could give rise to smoke or fire, or that could cause damage to other property. When designing equipment, adopt safety measures so that these kinds of accidents or events cannot occur. Such measures include but are not limited to protective circuits and error prevention circuits for safe design, redundant design, and structural design.
- In the event that any or all SANYO products(including technical data, services) described or contained herein are controlled under any of applicable local export control laws and regulations, such products must not be exported without obtaining the export license from the authorities concerned in accordance with the above law.
- No part of this publication may be reproduced or transmitted in any form or by any means, electronic or mechanical, including photocopying and recording, or any information storage or retrieval system, or otherwise, without the prior written permission of SANYO Electric Co., Ltd.
- Any and all information described or contained herein are subject to change without notice due to product/technology improvement, etc. When designing equipment, refer to the "Delivery Specification" for the SANYO product that you intend to use.
- Information (including circuit diagrams and circuit parameters) herein is for example only; it is not guaranteed for volume production. SANYO believes information herein is accurate and reliable, but no guarantees are made or implied regarding its use or any infringements of intellectual property rights or other rights of third parties.

This catalog provides information as of October, 1999. Specifications and information herein are subject to change without notice.

This datasheet has been download from:

www.datasheetcatalog.com

Datasheets for electronics components.